

#### AMBULANCE TYPE: MX151D (63100 - 63149)

### ISSUE

This bulletin is to inform owners of Demers Ambulances that a modification of the left (Driver side) suspension is required.

# ACTION

Modification of the driver side suspension is required during the next regular service scheduled. Please perform the modification as per the attach documentation.

## SERVICE PROCEDURE

Modification time: 1.5 hour / per vehicle.


Qty.	Description	Demers Part #
1	Suspension kit	K026200

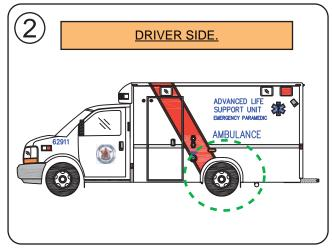
#### Please note:

With our new paperless warranty system no form is required to be filled out as these recalls are <u>pre-approved</u> for the time allotted, please fax your invoice to Demers Customer Assistance Centre service department at: 1-306-373-4144.


\*Please be sure to indicate the service bulletin number on the invoice.

Should you require additional time or have questions please call our Demers Customer Service Centre toll free at **1-855-373-9789**.





Remove left rear leaf spring as per workshop manual.



Lay springs on flat surface & install (2) C clamps.

THE INFORMATION, TECHNICAL DATA AND STANDARDS DESCRIBED HEREIN ARE THE EXCLUSIVE PROPERTY OF DEMERS AMBULANCES AND/OR CONTAIN PROPRIETARY RIGHTS OF OTHERS AND ARE NOT TO BE USED OR DISCLOSED TO OTHERS WITHOUT THE WRITTEN AGREEMENT OF DEMERS AMBULANCES.



TITLE :

SUSPENSION MODIFICATION (BC)
------------------------------

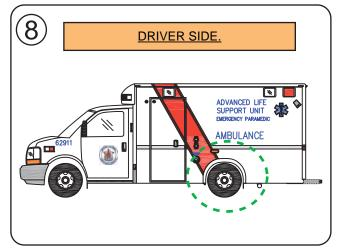
DATE :	DRAW. :	# DRAWING :	REV :
2014-10-01		# 00004	2
# ASS : K026200	Y. DUBE	# 00904	PAGE: 1/2



Remove spring center bolt (through bolt) with clamps installed (note: may require vice grips on bottom to hold through bolt while removing upper 15mm nut on through bolt).



Enlarge hole on top plate to allow for clearance of nut. Enlarge to 3/4" using bit.



Reinstall spring pack in vehicle with new u-bolts,top plate and nuts as per workshop manual.

THE INFORMATION, TECHNICAL DATA AND STANDARDS DESCRIBED HEREIN ARE THE EXCLUSIVE PROPERTY OF DEMERS AMBULANCES AND/OR CONTAIN PROPRIETARY RIGHTS OF OTHERS AND ARE NOT TO BE USED OR DISCLOSED TO OTHERS WITHOUT THE WRITTEN AGREEMENT OF DEMERS AMBULANCES.



SUSPENSION MODIFICATION	$(\mathbf{R} \mathbf{C})$	۱.
	DC)	1



TITLE :

-10-01 DRAW. : # DRAWING : Y. DUBÉ # 00904 REV : 2 PAGE : 2/2



Add new lower spring to leaf pack.



Install new center bolt into spring pack. Tighten nut properly and cut excess of bolt with die grinder.

NOTE



1	Vehicle serial num	nber (V.	I.N) (Number on	dash, driver's s	side)					
2	Fleet unit number					3	Demer	s stock numbe	er	
4	Date in service (YY/MM/DD)				5	Milles / Miles				
6	Date of failure (YY/	Date of failure (YY/MM/DD)				7	Date o	f warranty clai	m	
8				Descript	tion	of the	issue			
9				Cause	(s) o	of the is	ssue			
10				Correct	tive(	(s) actio	on(s)			
11	Estimated repair	time								
12	2 Claim requested by					13	Invoice N°			
14		Billing a	address			15		Shippir	ng addres:	6
Ph	one:				F	Phone				
	Part N°	QTY				D	ESCRI	PTION		
	DEMERS RESERVED SECTION									
1.	Warranty claim aut	thorizat	ion no. :							
2.	Time allowed for re	epairs :								
3.	. Warranty claim authorization date :									

Demers, Ambulances Manufacturer Inc. (West) 303 Jessop Avenue Saskatoon, SK, S7N 1Y5 Tel.: 306-373-4464 Fax: 306-373-4144 www.demers-ambulances.com or Head Office: 28 Richelieu, Beloeil, QC, J3G 4N5 Tel.: 450-467-4683 Fax: 450-467-6526